THE HONEY FRAMED 60-CELL MODULE

60 CELL MULTICRYSTALLINE MODULE

260-280W POWER OUTPUT RANGE

17.1% MAXIMUM EFFICIENCY

0~+5W POSITIVE POWER TOLERANCE

Founded in 1997, Trina Solar is the world's leading comprehensive solutions provider for solar energy. we believe close cooperation with our partners is critical to success. Trina Solar now distributes its PV products to over 60 countries all over the world. Trina is able to provide exceptional service to each customer in each market and supplement our innovative, reliable products with the backing of Trina as a strong, bankable partner. We are committed to building strategic, mutually beneficial collaboration with installers, developers, distributors and other partners.

Comprehensive Products And System Certificates

IEC61215/IEC61730/UL1703/IEC61701/IEC62716 ISO 9001: Quality Management System ISO 14001: Environmental Management System ISO14064: Greenhouse gases Emissions Verification OHSAS 18001: Occupation Health and Safety Management System





\bigcirc	
Ţ	

Our most versatile product

• Compatible with all major BOS components and system designs • 1000V UL/1000V IEC certified



Maximize Limited Space

- 60-cell module power output up to 280W
- Up to 171 W/m² power density



Highly reliable due to stringent quality control

- Over 30 in-house tests (UV, TC, HF, and many more)
- In-house testing goes well beyond certification requirements
- PID resistant
- 100% EL double inspection



Certified to withstand the most challenging environmental conditions

- 2400 Pa wind load
- 5400 Pa snow load
- 35 mm hail stones at 97 km/h



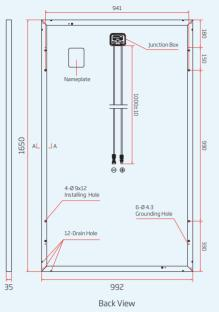
Honey

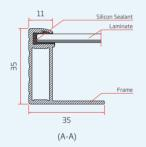
FRAMED 60-CELL MODULE

PRODUCTS	POWER RANGE
TSM-PD05	265-280W
TSM-PD05.08	265-280W
TSM-PD05.05	260-275W

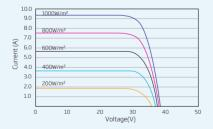
TSM-PD05.05

DIMENSIONS OF PV MODULE(mm)

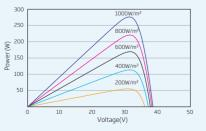




I-V CURVES OF PV MODULE(280W)



P-V CURVES OF PV MODULE(280W)





ELECTRICAL DATA (STC)

Peak Power Watts-P _{MAX} (Wp)*	260	265	270	275	280
Power Output Tolerance-P _{MAX} (W)	0 ~ +5				
Maximum Power Voltage-V _{MPP} (V)	30.6	30.8	30.9	31.1	31.4
Maximum Power Current-I _{MPP} (A)	8.50	8.61	8.73	8.84	8.92
Open Circuit Voltage-Voc (V)	38.2	38.3	38.4	38.5	38.7
Short Circuit Current-Isc (A)	9.00	9.10	9.18	9.25	9.34
Module Efficiency ŋm (%)	15.9	16.2	16.5	16.8	17.1

STC: Irradiance 1000W/m², Cell Temperature 25°C, Air Mass AM1.5. *Measuring tolerance: ±3%.

ELECTRICAL DATA (NOCT)

Maximum Power-P _{MAX} (Wp)	193	197	200	204	207
Maximum Power Voltage-V _{MPP} (V)	28.4	28.6	28.7	29.0	29.2
Maximum Power Current-I _{MPP} (A)	6.81	6.89	6.97	7.03	7.10
Open Circuit Voltage-Voc (V)	35.4	35.5	35.5	35.6	35.8
Short Circuit Current-Isc (A)	7.27	7.35	7.41	7.47	7.55

NOCT: Irradiance at 800W/m², Ambient Temperature 20°C, Wind Speed 1m/s.

MECHANICAL DATA

Solar Cells	Multicrystalline 156.75 × 156.75 mm (6 inches)
Cell Orientation	60 cells (6 × 10)
Module Dimensions	1650 × 992 × 35 mm (65.0 × 39.1 × 1.38 inches)
Weight	18.6 kg (41.0 lb)
Glass	3.2 mm (0.13 inches), High Transmission, AR Coated Tempered Glass
Backsheet	White (PD05, PD05.08);
	Black (PD05.05)
Frame	Silver Anodized Aluminium Alloy (PD05);
	Black Anodized Aluminium Alloy (PD05.08, PD05.05)
J-Box	IP 67 or IP 68 rated
Cables	Photovoltaic Technology Cable 4.0mm ² (0.006 inches ²),
	1000 mm (39.4 inches)
Connector	MC4 Compatible*

 \star Please refer to regional datasheet for specified connector.

TEMPERATURE RATINGS

WARRANTY

Temperature Coefficient of PMAX - 0.41%/°C Temperature Coefficient of Voc - 0.32%/°C	NOCT (Nominal Operating Cell Temperature)	44°C(±2°C)
Temperature Coefficient of Voc - 0.32%/°C		- 0.41%/°C
•		
	Temperature Coefficient of Isc	-0.52%/°C

10 year Product Workmanship Warranty

25 year Linear Power Warranty

(Please refer to product warranty for details)

MAXIMUM RATINGS

Operational Temperature	-40~+85°C		
Maximum System Voltage	1000V DC (IEC)		
	1000V DC (UL)		
Max Series Fuse Rating	15A		
(DO NOT connect Fuse in Combiner Box with two or more strings in parallel connection)			

PACKAGING CONFIGURATION

- Modules per box: 30 pieces
- Modules per 40' container: 840 pieces

CAUTION: READ SAFETY AND INSTALLATION INSTRUCTIONS BEFORE USING THE PRODUCT.
© 2017 Trina Solar Limited. All rights reserved. Specifications included in this datasheet are subject to change without notice.
Version number: TSM_EN_2017_A www.trinasolar.com