THE



BIFACIAL DUAL GLASS 252 LAYOUT MODULE

252 LAYOUT

MONOCRYSTALLINE MODULE

465-485W

POWER OUTPUT RANGE

20.6%

MAXIMUM EFFICIENCY

0~+5W

POSITIVE POWER TOLERANCE

Founded in 1997, Trina Solar is the world's leading total solution provider for solar energy. With local presence around the globe, Trina Solar is able to provide exceptional service to each customer in each market and deliver our innovative, reliable products with the backing of Trina as a strong, bankable brand. Trina Solar now distributes its PV products to over 100 countries all over the world. We are committed to building strategic, mutually beneficial collaborations with installers, developers, distributors and other partners in driving smart energy together.

Comprehensive Products and System Certificates

IECG1215/IECG1730/IECG1701/IECG2716/ULG1730
ISO 9001: Quality Management System
ISO 14001: Environmental Management System
ISO14064: Greenhouse Gases Emissions Verification
ISO45001: Occupation Health and Safety

Management System


















PRODUCTS
TSM-DEG15VC.20(II)

POWER RANGE 465-485W





High power

- Up to 485W front power and 20.6% module efficiency with 1/3-cut and MBB (Multi Busbar) technology bringing more BOS savings
- Lower resistance of half-cut and good reflection effect of MBB ensure high power



High reliability

- Ensured PID resistance through cell process and module material control
- Resistant to salt, acid and ammonia
- Proven to be reliable in high temperature and humidity areas
- Minimizes micro-crack and snail trails
- Mechanical performance: Up to 5400 Pa positive load and 2400 Pa negative load



High energy generation

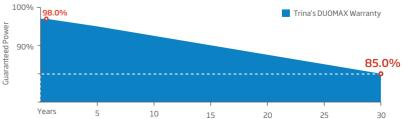
- Up to 25% additional power gain from back side depending on the albedo;
- Excellent IAM by 3rd party with cell process and module material optimization
- Better anti-shading performance and lower operating temperature



Easy to install


- Frame design makes module compatible with all racking and installation methods
- Easy to handle and install as normal framed module during transportation

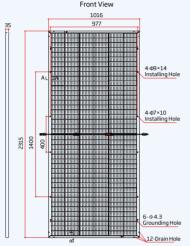


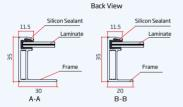




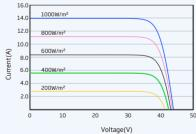
DIMENSIONS OF PV MODULE(mm)



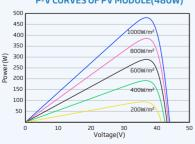




I-V CURVES OF PV MODULE(480W)



P-V CURVES OF PV MODULE(480W)



ELECTRICAL DATA (STC)

Peak Power Watts-PMAX (Wp)*	465	470	475	480	485
Power Tolerance-P _{MAX} (W)	0~+5				
Maximum Power Voltage-VMPP (V)	35.8	35.9	36.0	36.1	36.2
Maximum Power Current-IMPP (A)	12.99	13.09	13.19	13.29	13.39
Open Circuit Voltage-Voc (V)	43.0	43.1	43.2	43.3	43.4
Short Circuit Current-Isc (A)	13.66	13.68	13.80	13.92	13.97
Module Efficiency η π (%)	19.8	20.0	20.2	20.4	20.6

STC: Irradiance 1000W/m², Cell Temperature 25°C, Air Mass AM1.5. *Measuring tolerance: ±3%.

Electrical characteristics with different rear side power gain (reference to 485 Wp front)

Maximum Power-P _{MAX} (Wp)	509	534	558	582	606
Maximum Power Voltage-VMPP (V)	36.2	36.2	36.2	36.2	36.2
Maximum Power Current-IMPP (A)	14.06	14.73	15.40	16.07	16.74
Open Circuit Voltage-Voc (V)	43.4	43.4	43.4	43.4	43.4
Short Circuit Current-Isc (A)	14.67	15.37	16.07	16.76	17.46
Pmax gain	5%	10%	15%	20%	25%

Power Bifaciality:70±5%

ELECTRICAL DATA (NOCT)

Maximum Power-P _{MAX} (Wp)	351	354	358	361	365
Maximum Power Voltage-VMPP (V)	33.5	33.7	33.8	33.8	34.1
Maximum Power Current-Impp (A)	10.48	10.49	10.59	10.68	10.69
Open Circuit Voltage-Voc (V)	40.5	40.6	40.7	40.8	40.8
Short Circuit Current-Isc (A)	11.01	11.02	11.12	11.22	11.26

NOCT: Irradiance at 800W/m², Ambient Temperature 20°C, Wind Speed 1m/s.

MECHANICAL DATA

Solar Cells	Monocrystalline
Cell Orientation	252 cells (12 × 21)
Module Dimensions	2315 × 1016 × 35 mm (91.14 × 40 × 1.38 inches)
Weight	30.0 kg (66.1 lb)
Front Glass	2.0 mm (0.08 inches), High Transmission, AR Coated Heat Strengthened Glass
Encapsulant Material	POE/EVA
Back Glass	2.0 mm (0.08 inches), Heat Strengthened Glass (White Grid Glass)
Frame	35 mm (1.38 inches) Anodized Aluminium Alloy
J-Box	IP 68 rated
Cables	Photovoltaic Technology Cable 4.0mm² (0.006 inches²), Portrait: N 450 mm/P 450 mm(17.72/17.72 inches) Landscape: N 1400 mm /P 1400 mm (55.12/55.12 inches)
Connector	MC4 EV02 / TS4*

 ${}^{\star}\mathsf{Please}\,\mathsf{refer}\,\mathsf{to}\,\mathsf{regional}\,\mathsf{data}\mathsf{sheet}\,\mathsf{for}\,\mathsf{specified}\,\mathsf{connector}.$

TEMPERATURE RATINGS

NOCT (Nominal Operating Cell Temperature)	43°C (±2°C)
Temperature Coefficient of PMAX	- 0.34%/°C
Temperature Coefficient of Voc	- 0.25%/°C
Temperature Coefficient of Isc	0.04%/°C

1AX	IMU	MR/	ATIN	GS

Operational Temperature	-40~+85°C
Maximum System Voltage	1500V DC (IEC)
	1500V DC (UL)
Max Series Fuse Rating	25A

 $(Do\,not\,connect\,Fuse\,in\,Combiner\,Box\,with\,two\,or\,more\,strings\,in\,\,parallel\,connection)$

WARRANTY

12 year Product Workmanship Warranty

30 year Power Warranty

(Please refer to product warranty for details)

PACKAGING CONFIGUREATION

Modules per box: 31 pieces

Modules per 40' container: 558 pieces

