THE

DUOMAX twin

BIFACIAL DUAL GLASS 144 CELL MULTI BUSBAR MODULE

144-Cell

MONOCRYSTALLINE MODULE

390-410W

20.0% MAXIMUM EFFICIENCY

0~+5W POSITIVE POWER TOLERANCE


Founded in 1997, Trina Solar is the world's leading total solution provider for solar energy. With local presence around the globe, Trina Solar is able to provide exceptional service to each customer in each market and deliver our innovative, reliable products with the backing of Trina as a strong, bankable brand. Trina Solar now distributes its PV products to over 100 countries all over the world. We are committed to building strategic, mutually beneÿcial collaborations with installers, developers, distributors and other partners in driving smart energy together.

Comprehensive Products and System Certificates

IEC61215/IEC61730/IEC61701/IEC62716 ISO 9001: Quality Management System ISO 14001: Environmental Management System ISO14064: Greenhouse Gases Emissions Veriÿcation OHSAS 18001: Occupation Health and Safety Management System

Trinasolar

PRODUCT TSM-DEG15MC.20(II) POWER RANGE 380-410W





High power output

- •Up to 410W front power and 20.0% module effiiency with half-cut and MBB (Multi Busbar) technology enabling higher BOS savings
- Lower resistance of half-cut cells ensures higher power

Certified to perform in highly challenging environments

- High PID resistance through cell process and module material control
- Resistant to salt, acid, sand, and ammonia
- Proven to be reliable in high temperature and humidity areas
- Certified to the best fire class A
- Minimizes micro-crack and snail trails
- Certified to 5400 Pa positive load and 2400 Pa negative load

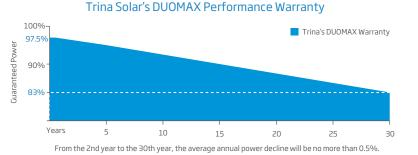


High energy generation, low LCOE

- Up to 25% additional power gain from back side, depending on the albedo
- Excellent 3rd party validated IAM and low light performance with cell process and module material optimization
- Low temp coefficient (-0.35%) and NMOT increases energy production
- Better anti-shading performance and lower operating temperature
- Higher power from same installation footprint as standard modules

Easy to install, wide application

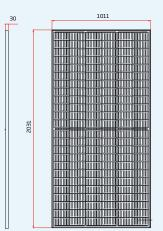
- Frame design enables compatibility with standard installation methods
- Deployable for ground mounted utility, carports, and agricultural projects
- Safe and easy to transport, handle, and install like normal framed modules

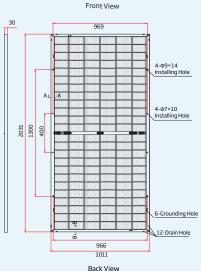


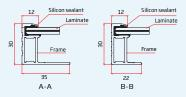
DUOMAXtwin

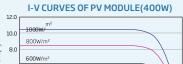
BIFACIAL DUAL GLASS 144 HALF-CELL MODULE

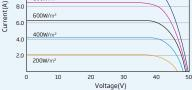
DIMENSIONS OF PV MODULE(mm)



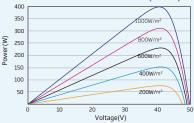














FLECTRICAL DATA (STC)

Peak Power Watts-P _{MAX} (Wp)*	390	395	400	405	410
Power Output Tolerance-P _{MAX} (W)			0 ~ +5		
Maximum Power Voltage-V _{MPP} (V)	40.2	40.5	40.8	41.1	41.4
Maximum Power Current-IMPP (A)	9.71	9.76	9.81	9.86	9.91
Open Circuit Voltage-Voc (V)	48.5	48.7	48.9	49.1	49.3
Short Circuit Current-Isc (A)	10.25	10.29	10.33	10.37	10.41
Module Efficiency ηm (%)	19.0	19.2	19.5	19.7	20.0

STC: Irradiance 1000W/m², Cell Temperature 25°C, Air Mass AM1.5. Measurement tolerance: ±3%

ELECTRICAL DATA (NMOT)

Maximum Power-P _{MAX} (Wp)	295	299	302	306	310
Maximum Power Voltage-V _{MPP} (V)	37.7	38.0	38.3	38.6	38.9
Maximum Power Current-Impp (A)	7.82	7.86	7.90	7.93	7.97
Open Circuit Voltage-Voc (V)	45.7	45.9	46.1	46.3	46.5
Short Circuit Current-Isc (A)	8.26	8.29	8.33	8.36	8.39

NMOT: Irradiance at 800W/m², Ambient Temperature 20°C, Wind Speed 1m/s.

Electrical characteristics with different rear side power gains (referenced specific to 400 Wp front)**

Maximum Power-P _{MAX} (Wp)	425	446	466	486	506
Maximum Power Voltage-V _{MPP} (V)	41.1	41.1	41.1	41.1	41.1
Maximum Power Current-IMPP (A)	10.35	10.85	11.34	11.83	12.33
Open Circuit Voltage-Voc (V)	49.2	49.3	49.4	49.5	49.6
Short Circuit Current-Isc (A)	10.89	11.41	11.93	12.44	12.96
Pmax gain	5%	10%	15%	20%	25%

Bifaciality Factor: 70±5%.

MECHANICAL DATA

Solar Cells	Monocrystalline			
Cell Orientation	144 cells (6 × 24)			
Module Dimensions	2031 × 1011 × 30 mm (79.96 × 39.80 × 1.18 inches)			
Weight	26.8 kg (59.1 lb)			
Front Glass	2.0 mm (0.08 inches), High Transmission, AR Coated Heat Strengthened Glass			
Encapsulant Material	POE /EVA			
Back Glass	2.0 mm (0.08 inches), Heat Strengthened Glass (White Grid Glass)			
Frame	30 mm (1.18 inches) Anodized Aluminium Alloy			
J-Box	IP 68 rated			
	Photovoltaic Technology Cable 4.0 mm ² (0.006 inches ²)			
Cables	Portrait: 280/280 mm (11.02/11.02 inches)			
	Landscape: 1900/1900 mm (74.80/74.80 inches)			
Connector	Trina TS4			
	ΜΑΥΙΜΙΙΜΡΑΤΙΝΙΟ			

TEMPERATURE RATINGS

NMOT (Nominal Moudule Operating Temperature)	41°C (±3°C)		
Temperature Coefficient of P _{MAX}	- 0.35%/°C		
Temperature Coefficient of Voc	- 0.25%/°C		
Temperature Coefficient of Isc	0.04%/°C		
(Do not connect Euse in Combiner Box with two or more strings in pa			

as in parallel cor

WARRANTY

10 year Product Workmanship Warranty

30 year Power Warranty (Please refer to product warranty for details)

** Back-side power gain varies depending upon the specific project albedo

MAXIMUM RATINGS

Operational Temperature	-40~+85°C		
Maximum System Voltage	1500V DC (IEC)		
	1500V DC (UL)		
Max Series Fuse Rating	20A		
nnection)			

PACKAGING CONFIGURATION Modules per box: 32 pieces

- Modules per 40' container: 704 pieces
- CAUTION: READ SAFETY AND INSTALLATION INSTRUCTIONS BEFORE USING THE PRODUCT.

© 2019 Trina Solar Limited. All rights reserved. Specifications included in this datasheet are subject to change without notice. Version number: TSM_DEG15MC20_EN_2019_E_2.0mm www.trinasolar.com