THE

DUOMAX twin BIFACIAL DUAL GLASS 120 HALF-CELL MODULE

120-Cell

MONOCRYSTALLINE MODULE

315-340W

POWER OUTPUT RANGE

19.7% MAXIMUM EFFICIENCY

0~+5W POSITIVE POWER TOLERANCE

Founded in 1997, Trina Solar is the world's leading total solution provider for solar energy. With local presence around the globe, Trina Solar is able to provide exceptional service to each customer in each market and deliver our innovative, reliable products with the backing of Trina as a strong, bankable brand. Trina Solar now distributes its PV products to over 100 countries all over the world. We are committed to building strategic, mutually beneÿcial collaborations with installers, developers, distributors and other partners in driving smart energy together.

Comprehensive Products and System Certificates

IEC61215/IEC61730/IEC61701/IEC62716 ISO 9001: Quality Management System ISO 14001: Environmental Management System ISO14064: Greenhouse Gases Emissions Veriÿcation OHSAS 18001: Occupation Health and Safety Management System



PRODUCTS

TSM-DEG6MC.20(II)

POWER RANGE

315-340W



High power output

- •Up to 340W front power and 19.7% module effiiency with half-cut technology enabling higher BOS savings
- Lower resistance of half-cut cells ensures higher power



Guaranteed Powe

Certified to perform in highly challenging environments

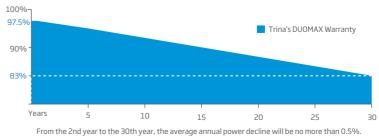
- High PID resistance through cell process and module material control
- Resistant to salt, acid, sand, and ammonia
- Proven to be reliable in high temperature and humidity areas
- Certified to the best fire class A
- Minimizes micro-crack and snail trails
- Certified to 5400 Pa positive load and 2400 Pa negative load

High energy generation, low LCOE

- Up to 25% additional power gain from back side, depending on the albedo
- Excellent 3rd party validated IAM and low light performance with cell process and module material optimization
- Low temp coefficient (-0.35%) and NMOT increases energy production
- Better anti-shading performance and lower operating temperature
- Higher power from same installation footprint as standard modules

Easy to install, wide application

- Frame design enables compatibility with standard installation methods
- Deployable for ground mounted utility, carports, and agricultural projects
- Safe and easy to transport, handle, and install like normal framed modules




Trina Solar's DUOMAX Performance Warranty

process and module material of
Low temp coefficient (-0.35%)
Better anti-shading performance

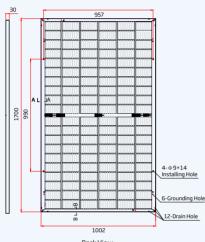
DUOMAXtwin

BIFACIAL DUAL GLASS 120 HALF-CELL MBB MODULE

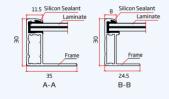
DIMENSIONS OF PV MODULE(mm)



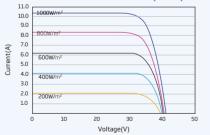
Front View



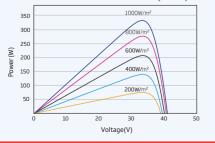
Back View







P-V CURVES OF PV MODULE(335W)





ELECTRICAL DATA (STC)						
Peak Power Watts-P _{MAX} (Wp)*	315 320		325	330	335	340
Power Output Tolerance-P _{MAX} (W)	0 ~ +5					
$Maximum Power Voltage-V_{\text{MPP}} (V)$	32.9	33.2	33.5	33.8	34.1	34.4
Maximum Power Current-I _{MPP} (A)	9.58	9.64	9.71	9.77	9.83	9.89
Open Circuit Voltage-Voc (V)	40.0	40.2	40.4	40.6	40.8	41.0
Short Circuit Current-Isc (A)	10.15	10.20	10.25	10.30	10.35	10.40
Module Efficiency η m (%)	18.3	18.6	18.9	19.1	19.4	19.7
STC: Irradiance 1000W/m ² , Cell Temperature 25°C, Air Mass AM1.5. *Measuring tolerance: ±3%.						

Measuring tolerance. ±5 %.

ELECTRICAL DATA (NMOT)						
Maximum Power-P _{MAX} (Wp)	239	242	246	250	254	257
Maximum Power Voltage-V _{MPP} (V)	31.1	31.4	31.7	31.9	32.2	32.4
Maximum Power Current-Impp (A)	7.67	7.72	7.77	7.83	7.89	7.93
Open Circuit Voltage-Voc (V)	37.8	38.0	38.2	38.4	38.6	38.7
Short Circuit Current-Isc (A)	8.17	8.21	8.25	8.29	8.33	8.37

NMOT: Irradiance at 800W/m², Ambient Temperature 20°C, Wind Speed 1m/s.

Electrical characteristics with different rear side power gains (referenced specific to 335 Wp front)**

Maximum Power-P _{MAX} (Wp)	352	369	385	402	419
Maximum Power Voltage-V _{MPP} (V)	34.1	34.1	34.1	34.1	34.1
Maximum Power Current-Impp (A)	10.32	10.81	11.30	11.80	12.29
Open Circuit Voltage-Voc (V)	40.9	41.0	41.0	41.1	41.2
Short Circuit Current-Isc (A)	10.87	11.39	11.9	12.42	12.94
Pmax gain	5%	10%	15%	20%	25%
Power Bifaciality: 70+5%					

MECHANICAL DATA

MECHANICAL DATA						
Solar Cells	Monocrystalline					
Cell Orientation	120 cells (6× 20)					
Module Dimensions	1700 × 1002 × 30 mm (66.93 × 39.45 × 1.18 inches)					
Weight	22.0 kg (48.5lb)					
Front Glass	2.0mm (0.08 inches), High Transmission, AR Coated Heat Strengthened Glass					
Encapsulant Material	POE/EVA					
Back Glass	2.0mm (0.08 inches), Heat Strengthened Glass (white Grid Glass)					
Frame	30 mm (1.18 inches) Anodized Aluminium Alloy					
J-Box	IP 68 rated					
Cables	Photovoltaic Technology Cable 4.0mm ² (0.006 inches ²)					
	Portrait: N 280mm/P 280mm(11.02/11.02 inches)					
	Landscape: N 1700 mm /P 1700 mm (66.93/66.93 inches)					
Connector	Trina TS4/MC4					
TEMPERATURE RATINGS			MAXIMUM RATINGS			
NMOT (Nominal Module Operating Temperature)	41°C (±3°C)		Operational Temperature	-40~+85°C		
Temperature Coefficient of PMAX	- 0.35%/°C		Maximum System Voltage	1500V DC (IEC)		
Temperature Coefficient of V ${}_{c}$	- 0.25%/°C			1500V DC (UL)		
Temperature Coefficient of Isc	0.04%/°C		Max Series Fuse Rating	20A		
(Do not connect Fuse in Combiner Box with two or more strings in parallel connection)						
WARRANTY			PACKAGING CONFIGURATION			
12 year Product Workmanship Warranty			Modules per box: 35 pieces			
30 year Power Warranty			Modules per 40 ' container: 770 pieces			
(Please refer to product warranty for details)						
** Back-side power gain varies depending upon the specific project albedo						

CAUTION: READ SAFETY AND INSTALLATION INSTRUCTIONS BEFORE USING THE PRODUCT.



© 2019 Trina Solar Limited. All rights reserved. Speciÿcations included in this datasheet are subject to change without notice. Version number: TSM_DEG6HC20_EN_2020_RD www.trinasolar.com