THE

DUOMAX®

HALF-CELL DUAL GLASS 120 LAYOUT MODULE

120 LAYOUT

MONOCRYSTALLINE MODULE

330-350W

POWER OUTPUT RANGE

20.5%

MAXIMUM EFFICIENCY

0~+5W

POSITIVE POWER TOLERANCE

Founded in 1997, Trina Solar is the world's leading total solution provider for solar energy. With local presence around the globe, Trina Solar is able to provide exceptional service to each customer in each market and deliver our innovative, reliable products with the backing of Trina as a strong, bankable brand. Trina Solar now distributes its PV products to over 100 countries all over the world. We are committed to building strategic, mutually beneficial collaborations with installers, developers, distributors and other partners in driving smart energy together.

Comprehensive Products and System Certificates

IEC61215/IEC61730/IEC61701/IEC62716/UL61730
ISO 9001: Quality Management System
ISO 14001: Environmental Management System
ISO14064: Greenhouse Gases Emissions Verification
ISO45001: Occupation Health and Safety

Management System



















TSM-DEG6M.20(II)

POWER RANGE

330-350W





High power

- Up to 350W front power and 20.5% module efficiency with half-cut and MBB (Multi Busbar) technology bringing more BOS savings
- Lower resistance of half-cut and good reflection effect of MBB ensure high power



High reliability

- Ensured PID resistance through cell process and module material control
- Resistant to salt, acid and ammonia
- Proven to be reliable in high temperature and humidity areas
- Minimizes micro-crack and snail trails
- Mechanical performance: Up to 5400 Pa positive load and 2400 Pa negative load



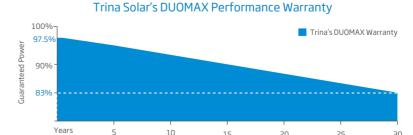
High energy generation

- Excellent IAM and low light performance validated by 3rd party with cell process and module material optimization
- Better anti-shading performance and lower operating temperature



Easy to install


- Frame design makes module compatible with all racking and installation methods
- Easy to handle and install as normal framed module during transportation

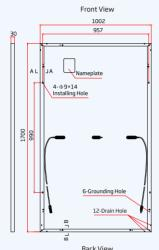


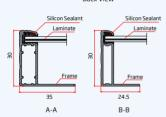
From the 2nd year to the 30th year, the average annual power decline will be no more than 0.5% and the 2nd year to the 30th year, the average annual power decline will be no more than 0.5% and the 2nd year to the 30th year, the average annual power decline will be no more than 0.5% and the 2nd year to the 30th year, the average annual power decline will be no more than 0.5% and the 2nd year to the 30th year, the average annual power decline will be no more than 0.5% and the 30th year. The 30th year than 30th year to the 30th year to the 30th year, the 30th year to 10th year t



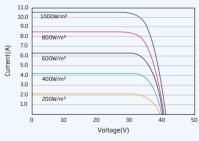
DIMENSIONS OF PV MODULE(mm)



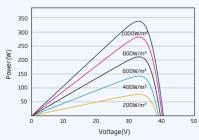




I-V CURVES OF PV MODULE(340W)



P-V CURVES OF PV MODULE(340W)



ELECTRICAL DATA (STC)

Peak Power Watts-P _{MAX} (Wp)*	330	335	340	345	350
Power Tolerance-P _{MAX} (W)			0 ~ +5		
Maximum Power Voltage-V _{MPP} (V)	33.8	34.0	34.2	34.4	34.6
Maximum Power Current-IMPP (A)	9.76	9.85	9.94	10.03	10.12
Open Circuit Voltage-Voc (V)	40.6	40.7	41.1	41.2	41.4
Short Circuit Current-Isc (A)	10.39	10.48	10.55	10.70	10.79
Module Efficiency η m (%)	19.4	19.7	20.0	20.3	20.5

STC: Irradiance 1000W/m², Cell Temperature 25°C, Air Mass AM1.5.

ELECTRICAL DATA (NOCT)

Maximum Power-P _{MAX} (Wp)	249	252	256	260	264
Maximum Power Voltage-V _{MPP} (V)	31.5	31.6	31.9	31.9	32.0
Maximum Power Current-Impp (A)	7.91	7.98	8.03	8.17	8.25
Open Circuit Voltage-Voc (V)	38.2	38.3	38.7	38.8	39.0
Short Circuit Current-Isc (A)	8.37	8.44	8.50	8.62	8.69

NOCT: Irradiance at 800W/m², Ambient Temperature 20°C, Wind Speed 1m/s.

MECHANICAL DATA

Solar Cells	Monocrystalline
Cell Orientation	120 cells (6× 20)
Module Dimensions	1700 × 1002 × 30 mm (66.93 × 39.45 × 1.18 inches)
Weight	22.0 kg (48.5 lb)
Front Glass	2.0mm (0.08 inches), High Transmission, AR Coated Heat Strengt a ned Glass
Encapsulant Material	EVA
Back Glass	2.0mm (0.08 inches), Heat Strengthened Glass
Frame	30 mm (1.18 inches) Anodized Aluminium Alloy
J-Box	IP 68 rated
Cables	Photovoltaic Technology Cable 4.0mm² (0.006 inches²), Portrait: N 280mm/P 280mm(11.02/11.02inches) Landscape: N 1200 mm /P 1200 mm (47.24/47.24 inches)
Connector	MC4 EV02 /TS4*

^{*}Please refer to regional datasheet for specified connector.

TEMPERATURE RATINGS

NOCT (Nominal Operating Cell Temperature)	43°C (±2°C)
Temperature Coefficient of P _{MAX}	- 0.34%/°C
Temperature Coefficient of Voc	- 0.25%/°C
Temperature Coefficient of Isc	0.04%/℃

MAXIMUM RATINGS

Operational Temperature	-40~+85°C
Maximum System Voltage	1500V DC (IEC)
	1500V DC (UL)
Max Series Fuse Rating	20A

Oo not connect Fuse in Combiner Box with two or more strings in parallel connection)

WARRANTY

12 year Product Workmanship Warranty

30 year Power Warranty

(Please refer to product warranty for details)

PACKAGING CONFIGURATION

Modules per box: 36 pieces

Modules per 40'container: 936 pieces



^{*}Measuring tolerance: ±3%.