
# Trinaswitch THE SAFER SOLUTION



## COMPATIBLE WITH MOST TRINA MODULES

265-305W POWER OUTPUT RANGE

FULLY INTEGRATED SMART SOLUTION

Founded in 1997, Trina Solar is the world's leading comprehensive solutions provider for solar energy, we believe close cooperation with our partners is critical to success. Trina Solar now distributes its PV products to over 60 countries all over the world. Trina is able to provide exceptional service to each customer in each market and supplement our innovative, reliable products with the backing of Trina as a strong, bankable partner. We are committed to building strategic, mutually beneficial collaboration with installers, developers, distributors and other partners.

#### Comprehensive Products And System Certificates

IEC61215/IEC61730/UL1703/IEC61701/IEC62716 ISO 9001: Quality Management System ISO 14001: Environmental Management System ISO14064: Greenhouse gases Emissions Verification OHSAS 18001: Occupation Health and Safety

Management System







#### Safer Solar

Panel-level disconnect to remotely deactivate modules
Arc, fire and safety hazard mitigation



#### More Efficient O&M

Panel-level monitoring to pinpoint problems
Detailed real-time alerts and analytics



#### Fully Integrated

Compatible with any inverter
No additional boxes to mount on module




Highly reliable due to stringent quality control • PID resistant

100% EL double inspection



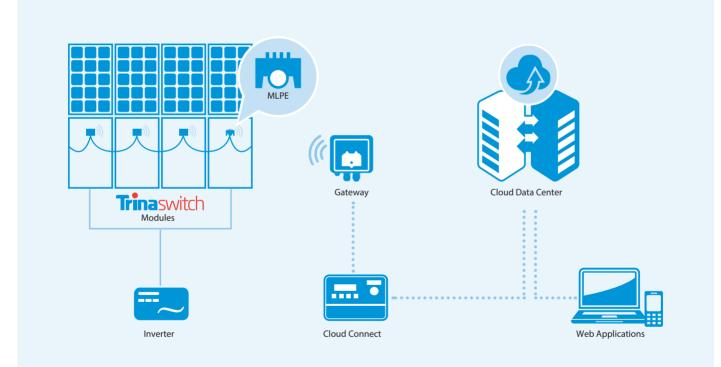


Trinaswitch modules incorporate innovative power electronics from Tigo Energy to achieve module-level diagnostics, reduction of arc, fire and safety hazards.



## SYSTEM ARCHITECTURE

Trinaswitch system components work together with any inverter. Trinaswitch modules communicate wirelessly through the gateway, allowing users to monitor system performance in real time.



## **CLOUD CONNECT**

The cloud connect controls processes in real time and sends data to a remote sever for monitoring.

SPECIFICATIONS	ONE CC SUPPORTS UP TO 7 GATEW	AYS, 360 TRINASWITCH MODULES		
Internet	Ethernet Interface	10/100M		
Connectivity	Wireless Interface	Wi-Fi		
Options	Other	Cellular LTE Modem		
Electrical	Supply Voltage	24VDC +/-1V		
	Power Consumption	Max 10W		
	Power Supply	100-240VAC		
	Din Rail	Terminal Block		
	Socket	EU/UK/US/AU Interchangeable, 2-Pin Plug		
Capacity(single CC)	Supports to Gateway	7 PCS		
	Supports to Smart Modules	360 PCS		
Mechanical Specifications	Mounting Type	DIN Rail/Wall Mount		
	Dimensions (L x W x H)	159.5 × 90.2 × 57.5 mm		
		(6.28 × 3.55 × 2.26 inches)		
	Weight	0.5 kg (1.1 lb)		
	Enclosure	Indoor NEMA 1		
	Operating Temperature	-20°C ~ +60°C		



#### **Cloud Connect**

An internet connection is required for full monitoring functionality.

## GATEWAY

Radio transceiver that communicates with Trinaswitch modules and relays data to the cloud connect.

SPECIFICATIONS	ONE GATEWAY SUPPORTS UP TO 120 TRINASWITCH MODULES					
Communication with modules	Wireless (802.15)	Wireless (802.15)				
Communication with CC	RS-485 cable connection; in series v	RS-485 cable connection; in series with other gateways				
Mounting Location	Center of array	Center of array				
Mounting Method	Mounted to module frame or rack of	Mounted to module frame or rack clips included for frame mounting				
Wireless Range	15m line-of-sight					
Capacity (single GW)	120 smart modules					
Mechanical Specifications	Dimensions	141.3 $\times$ 48.5 $\times$ 33.3 mm (with bracket)				
		(5.56 × 1.91 × 1.31 inches)				
	Weight	0.9kg (2.0 lb)				
	Operating temperature range	-30°C ~ +70°C				
	Enclosure environmental rating	IP 65 rated				



Gateway

The wireless communications system is FCC and CE Class 2 certified. Fixing hole comes with a M3.5X6 SST pan head screw.

## MONITORING SERVICE

Trinasmart monitoring provides total insight into the performance of any system. You can choose to upgrade online once your system is installed.



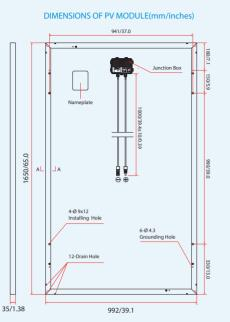
FEATURES	FREE	PREMIUM
Reports	Monthly	Daily
1-min data granularity	current&previous month	Full History
Full history	•	•
Safety alerts	•	•
Dashboard showing enviomental impact	•	•
Trending data charts	•	•
Performance analytics		•
Ability to download		•
Device Integration		•
Performance alerts		•
API access		•

## **Trina**switch

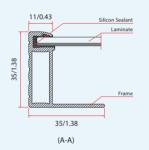
## THE SAFER SOLUTION



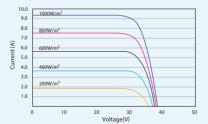
POWER RANGE 265-280W



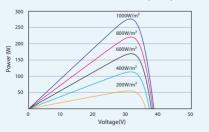
Back View



I-V CURVES OF PV MODULE(280W)



P-V CURVES OF PV MODULE(280W)





#### ELECTRICAL DATA (STC)

Peak Power Watts-P <sub>MAX</sub> (Wp)*	265	270	275	280
Power Output Tolerance-P <sub>MAX</sub> (W)		0 ~	+5	
Maximum Power Voltage-V <sub>MPP</sub> (V)	30.8	30.9	31.1	31.4
Maximum Power Current-Impp (A)	8.61	8.73	8.84	8.92
Open Circuit Voltage-Voc (V)	38.3	38.4	38.5	38.7
Short Circuit Current-Isc (A)	9.10	9.18	9.25	9.34
Module Efficiency ଜ (%)	16.2	16.5	16.8	17.1

STC: Irradiance 1000W/m<sup>2</sup>, Cell Temperature 25°C, Air Mass AM1.5. \*Measuring tolerance: ±3%.

### ELECTRICAL DATA (NOCT)

Maximum Power-P <sub>MAX</sub> (Wp)	197	200	204	207
Maximum Power Voltage-V <sub>MPP</sub> (V)	28.6	28.7	29.0	29.2
Maximum Power Current-I <sub>MPP</sub> (A)	6.89	6.97	7.03	7.10
Open Circuit Voltage-Voc (V)	35.5	35.5	35.6	35.8
Short Circuit Current-Isc (A)	7.35	7.41	7.47	7.55

NOCT: Irradiance at 800W/m<sup>2</sup>, Ambient Temperature 20°C, Wind Speed 1m/s.

MECHANICAL DATA				
Solar Cells	Multicrystalline 156	Multicrystalline 156.75 × 156.75 mm (6 inches)		
Cell Orientation	60 cells (6 × 10)			
Module Dimensions	1650 × 992 × 35 mr	n (65.0 × 39.1 × 1.4 inches)		
Weight	18.6 kg (41.0 lb)			
Glass	3.2 mm (0.13 inche	s), High Transmission, AR Coated Tempered Glass		
Backsheet	White			
Frame	Black Anodized Aluminium Alloy			
J-Box	IP 65 or IP 67 rated			
Cables	Photovoltaic Technology Cable 4.0mm <sup>2</sup> (0.006 inches <sup>2</sup> ),			
	1000 mm (39.4 inch	ies)		
Connector	MC4 OR Amphenol	H4/UTX		
Fire Type	Type 1 or Type 2			
TEMPERATURE RATINGS		MAXIMUM RATINGS		
NOCT (Nominal Operating Cell Temperature)	44°C (±2°C)	Operational Temperature -40~+85°C		

- 0.41%/°C

- 0.32%/°C

0.05%/°C

#### WARRANTY

10 year Product Workmanship Warranty

25 year Linear Power Warranty

Temperature Coefficient of PMAX

Temperature Coefficient of Voc

Temperature Coefficient of Isc

(Please refer to product warranty for details)

### PACKAGING CONFIGURATION

parallel connection)

Modules per box: 30 pieces

Maximum System Voltage

Max Series Fuse Rating

1000V DC (IEC) 1000V DC (UL)

15A

Modules per 40' container: 840 pieces

(DO NOT connect Fuse in Combiner Box with two or more strings in

CAUTION: READ SAFETY AND INSTALLATION INSTRUCTIONS BEFORE USING THE PRODUCT.
© 2017 Trina Solar Limited. All rights reserved. Specifications included in this datasheet are subject to change without notice.
Version number: TSM\_EN\_2017\_A www.trinasolar.com

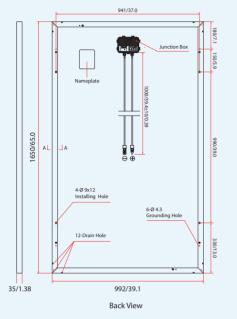
## Trinaswitch

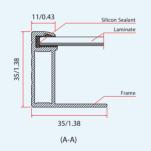


#### TSM-DD05A.05S(II)

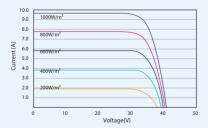
275-300W

#### DIMENSIONS OF PV MODULE(mm)

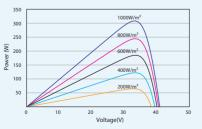




#### I-V CURVES OF PV MODULE(305W)



#### P-V CURVES OF PV MODULE(305W)





#### ELECTRICAL DATA (STC)

Peak Power Watts-P <sub>MAX</sub> (Wp)*	275	280	285	290	295	300	305
Power Output Tolerance-P <sub>MAX</sub> (W)				0~+5			
Maximum Power Voltage-V <sub>MPP</sub> (V)	31.4	31.7	31.8	32.2	32.5	32.6	32.9
Maximum Power Current-I <sub>MPP</sub> (A)	8.76	8.84	8.97	9.01	9.08	9.19	9.28
Open Circuit Voltage-Voc (V)	38.7	39.0	39.3	39.5	39.7	39.9	40.2
Short Circuit Current-Isc (A)	9.26	9.35	9.45	9.50	9.55	9.64	9.72
Module Efficiency ଜ (%)	16.8	17.1	17.4	17.7	18.0	18.3	18.6

STC: Irradiance 1000W/m<sup>2</sup>, Cell Temperature 25°C, Air Mass AM1.5. \*Measuring tolerance: ±3%.

#### ELECTRICAL DATA (NOCT)

Maximum Power-P <sub>MAX</sub> (Wp)	205	209	212	216	220	223	227
Maximum Power Voltage-V <sub>MPP</sub> (V)	29.2	29.4	29.6	29.9	30.2	30.4	30.6
Maximum Power Current-I <sub>MPP</sub> (A)	7.02	7.10	7.17	7.23	7.28	7.35	7.42
Open Circuit Voltage-Voc (V)	36.0	36.3	36.6	36.7	36.9	37.1	37.3
Short Circuit Current-Isc (A)	7.48	7.55	7.63	7.67	7.71	7.78	7.84

NOCT: Irradiance at 800W/m<sup>2</sup>, Ambient Temperature 20°C, Wind Speed 1m/s.

#### MECHANICAL DATA

Solar Cells	Monocrystalline 15	Monocrystalline 156.75 × 156.75 mm (6 inches)		
Cell Orientation	60 cells (6 $ imes$ 10)	60 cells (6 × 10)		
Module Dimensions	1650 × 992 × 35 m	m (65.0 × 39.1 × 1.4 inches)		
Weight	18.6 kg (41.0 lb)			
Glass	3.2 mm (0.13 inche	s), High Transmission, AR Coated Tempered Glass		
Backsheet	White [DD05A.085	(II)];		
	Black [DD05A.05S()	[1)]		
Frame	Black Anodized Al	Black Anodized Aluminium Alloy		
J-Box	IP 65 or IP 67 rated	IP 65 or IP 67 rated		
Cables	Photovoltaic Techr	nology Cable 4.0mm² (0.006 inches²),		
	1000 mm (39.4 incl	hes)		
Connector	MC4 or Amphenol	H4/UTX		
Fire Type	Type 1 or Type 2			
TEMPERATURE RATINGS		MAXIMUM RATINGS		
NOCT (Nominal Operating Cell Temperature)	44°C (±2°C)	Operational Temperature -40~+85°C		
Temperature Coefficient of PMAX	- 0.39%/°C	Maximum System Voltage 1000V DC (IEC)		

Temperature Coefficient of Pmax	- 0.39%/°C
Temperature Coefficient of Voc	- 0.29%/°C
Temperature Coefficient of Isc	0.05%/°C

#### WARRANTY

- 10 year Product Workmanship Warranty
- 25 year Linear Power Warranty
- (Please refer to product warranty for details)

## PACKAGING CONFIGURATION

- Modules per box: 30 pieces
- Modules per 40' container: 840 pieces

CAUTION: READ SAFETY AND INSTALLATION INSTRUCTIONS BEFORE USING THE PRODUCT. © 2017 Trina Solar Limited. All rights reserved. Specifications included in this datasheet are subject to change without notice. Version number: TSM\_EN\_2017\_A www.trinasolar.com

## THE SAFER SOLUTION

Operational Temperature	-40~+85°C			
Maximum System Voltage	1000V DC (IEC)			
Maximum System Voltage				
	1000V DC (UL)			
Max Series Fuse Rating	15A			
(DO NOT connect Fuse in Combiner Box with two or more strings in parallel connection)				